



DDTC (LO-R1) U

NPN PRE-BIASED 100 mA SURFACE MOUNT TRANSISTOR

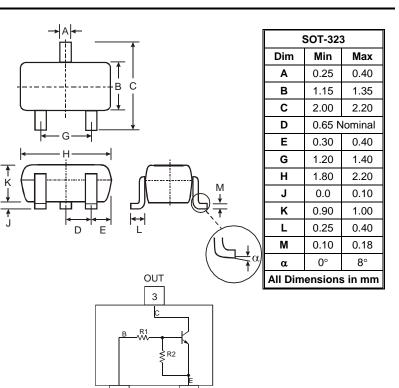
Features

- **Epitaxial Planar Die Construction**
- Complementary PNP Types Available (DDTA) .
- **Built-In Biasing Resistors**
- Lead Free/RoHS Compliant (Note 2)
- "Green" Device (Note 3 & 4)

Mechanical Data

- Case: SOT-323 •
- Case Material: Molded Plastic, "Green" Molding Compound, Note 4. UL Flammability Classification Rating 94V-0
- Moisture Sensitivity: Level 1 per J-STD-020C
- Terminals: Solderable per MIL-STD-202, Method 208
- Terminal Connections: See Diagram
- Lead Free Plating (Matte Tin Finish annealed over Alloy 42 leadframe).
- Marking Information: See Table Below & Page 3
- Ordering Information: See Page 3
- Weight: 0.006 grams (approximate)

P/N	R1 (NOM)	R2 (NOM)	Type Code
DDTC122LU	0.22KΩ	10KΩ	N81
DDTC142JU	0.47KΩ	10KΩ	N82
DDTC122TU	0.22KΩ	OPEN	N83
DDTC142TU	0.47KΩ	OPEN	N84



Schematic and Pin Configuration

2

GND(0)

1

IN

Maximum Ratings $@T_A = 25^{\circ}C$ unless otherwise specified

Characteristic		Symbol	Value	Unit	
Supply Voltage, (3) to (2)		Vcc	50	V	
Input Voltage, (1) to (2)	DDTC122LU DDTC142JU	V _{IN}	-5 to +6 -5 to +6	V	
Input Voltage, (2) to (1)	DDTC122TU DDTC142TU	V _{EBO (MAX)}	5	V	
Output Current	All	Ι _C	100	mA	
Power Dissipation	(Note 1)	Pd	200	mW	
Thermal Resistance, Junction to Ambient Air	(Note 1)	$R_{ hetaJA}$	625	°C/W	
Operating and Storage Temperature Range		T _j , T _{STG}	-55 to +150	°C	

Notes: Mounted on FR4 PC Board with recommended pad layout at http://www.diodes.com/datasheets/ap02001.pdf. 1.

2. No purposefully added lead.

3. Diodes Inc.'s "Green" policy can be found on our website at http://www.diodes.com/products/lead_free/index.php.

Product manufactured with Date Code 0627 (week 27, 2006) and newer are built with Green Molding Compound. Product manufactured prior to Date Code 0627 are built with Non-Green Molding Compound and may contain Halogens or Sb2O3 Fire Retardants. 4.

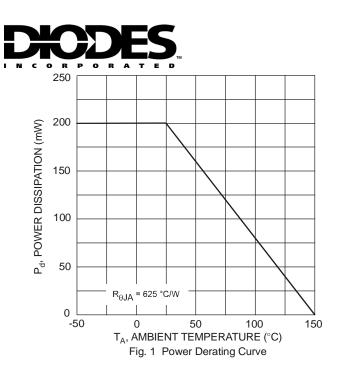


Electrical Characteristic	S @T _A = 25°C	unless otherwis	nless otherwise specified			R1, R2 Types				
Characteristic	Symbol	/mbol Min Typ			Unit	Test Condition				
Input Voltage	DDTC122LU DDTC142JU	V _{l(off)}	0.3 0.3	_	_	V	V _{CC} = 5V, I _O = 100μA			
	DDTC122LU DDTC142JU	V _{l(on)}		_	2.0 2.0	V	$V_0 = 0.3V, I_0 = 20mA$ $V_0 = 0.3V, I_0 = 20mA$			
Output Voltage		V _{O(on)}	_	—	0.3V	V	I _O /I _I = 5mA/0.25mA			
Input Current DDTC122LU DDTC142JU		II.	_	_	28 13	mA	$V_{I} = 5V$			
Output Current		I _{O(off)}	_	_	0.5	μA	$V_{CC} = 50V, V_I = 0V$			
DC Current Gain	Gı	56 56	_	_	_	V _O = 5V, I _O = 10mA				
Gain-Bandwidth Product*	f _T	_	200	_	MHz	V _{CE} = 10V, I _E = 5mA, f = 100MHz				

* Transistor - For Reference Only

Electrical Characteristic	©T _A = 25°C	unless otherwis	d	R1-	,		
Characteristic	Symbol	Min	Тур	Max	Unit	Test Condition	
Collector-Base Breakdown Voltage	BV _{CBO}	50			V	I _C = 50μA	
Collector-Emitter Breakdown Voltage	BV _{CEO}	40			V	I _C = 1mA	
Emitter-Base Breakdown Voltage	BV _{EBO}	5			V	I _E = 50μA I _E = 50μA	
Collector Cutoff Current	I _{CBO}	_		0.5	μΑ	$V_{CB} = 50V$	
Emitter Cutoff Current DDTC122TU DDTC142TU		I _{EBO}			0.5 0.5	μA	V _{EB} = 4V
Collector-Emitter Saturation Voltage	V _{CE(sat)}	_	_	0.3	V	$I_{\rm C} = 5$ mA, $I_{\rm B} = 0.25$ mA	
DC Current Transfer Ratio DDTC122TU DDTC142TU		h _{FE}	100 100	250 250	600 600	_	I _C = 1mA, V _{CE} = 5V
Gain-Bandwidth Product*	f _T	_	200	_	MHz	V _{CE} = 10V, I _E = -5mA, f = 100MHz	

* Transistor - For Reference Only

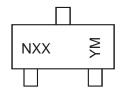


Ordering Information (Note 4 & 5)

	l.	
Device	Packaging	Shipping
DDTC122LU-7-F	SOT-323	3000/Tape & Reel
DDTC142JU-7-F	SOT-323	3000/Tape & Reel
DDTC122TU-7-F	SOT-323	3000/Tape & Reel
DDTC142TU-7-F	SOT-323	3000/Tape & Reel

Notes: 5. For packaging details, go to our website at http://www.diodes.com/datasheets/ap02007.pdf.

Marking Information



NXX = Product Type Marking Code, See Table on Page 1 YM = Date Code Marking Y = Year ex: T = 2006 M = Month ex: 9 = September

Date Code Key	1											
Year	2002	2003	2004	2005	200	6 20	07	2008	2009	2010	2011	2012
Code	N	Р	R	S	Т	l	J	V	W	Х	Y	Z
Month	Jan	Feb	Mar	Apr	Мау	Jun	Jul	Aug	Sep	Oct	Nov	Dec
Code	1	2	3	4	5	6	7	8	9	0	N	D

IMPORTANT NOTICE

Diodes Incorporated and its subsidiaries reserve the right to make modifications, enhancements, improvements, corrections or other changes without further notice to any product herein. Diodes Incorporated does not assume any liability arising out of the application or use of any product described herein; neither does it convey any license under its patent rights, nor the rights of others. The user of products in such applications shall assume all risks of such use and will agree to hold Diodes Incorporated and all the companies whose products are represented on our website, harmless against all damages.

LIFE SUPPORT

Diodes Incorporated products are not authorized for use as critical components in life support devices or systems without the expressed written approval of the President of Diodes Incorporated.